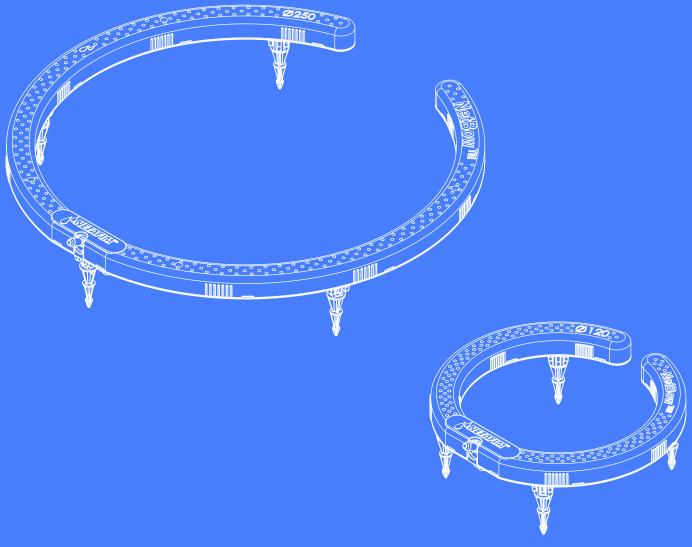
NetBowTM

Container Irrigation Multi-Outlet Dripping Arc

Installation Manual





© COPYRIGHT 2021, NETAFIM™

NO PARTS OF THIS PUBLICATION MAY BE REPRODUCED, STORED IN AN AUTOMATED DATA FILE OR MADE PUBLIC IN ANY FORM OR BY ANY MEANS, WHETHER ELECTRONIC, MECHANICAL, BY PHOTOCOPYING, RECORDING OR IN ANY OTHER MANNER WITHOUT PRIOR WRITTEN PERMISSION OF THE PUBLISHER.

ALTHOUGH NETAFIM™ TAKES THE GREATEST POSSIBLE CARE IN DESIGNING AND PRODUCING BOTH ITS PRODUCTS AND THE ASSOCIATED DOCUMENTATION, THEY MAY STILL INCLUDE FAULTS.


NETAFIM™ WILL NOT ACCEPT RESPONSIBILITY FOR DAMAGE RESULTING FROM USE OF NETAFIM'S PRODUCTS OR USE OF THIS MANUAL.

NETAFIM™ RESERVES THE RIGHT TO MAKE CHANGES AND IMPROVEMENTS TO ITS PRODUCTS AND/OR THE ASSOCIATED DOCUMENTATION WITHOUT PRIOR NOTICE.




FOREIGN LANGUAGES

In the event that you are reading this manual in a language other than the English language, you acknowledge and agree that the English language version shall prevail in case of inconsistency or contradiction in interpretation or translation.



Specs. & Recommendations

- Compatible with 10-60 liters (2.5-15 gallon) containers, and in many cases even smaller containers, depending on the pot geometry.
- Diameter: 120, 250 mm (5, 10 inches)
- Dripping outlets: 4 and 8 respectively. The flow from each one of the dripping outlets is the hub dripper flow divided by the number of dripping outlets.
- Minimum operating pressure: according to hub dripper definitions.
- Maximum recommended pressure at the hub dripper inlet: 4.0 bar (58 PSI)
- Flow of the hub dripper should be 2.0-8.0 l/h (0.53-2.11 GPH). If your required flow / pressure is out of this range, consult your Netafim™ local representative.

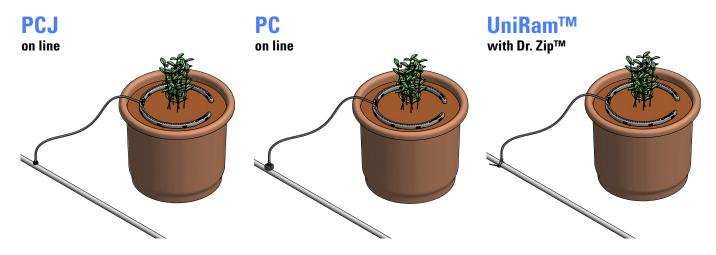


Connection options

Netbow[™] can be connected to different hub dripper - PCJ, PC, or UniRam[™] with Dr. Zip[™]

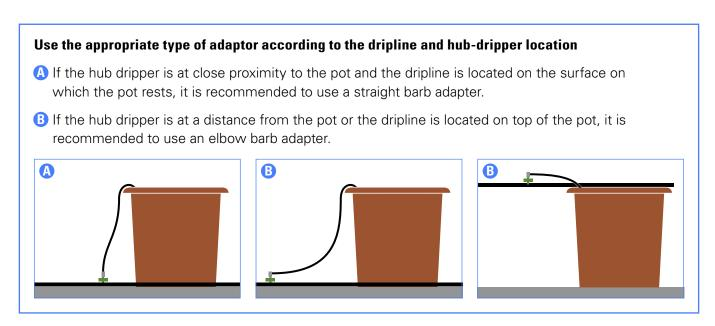
 When connected to a hub dripper, NetBow[™] can deliver flow rate as low as ¼ l/h from each one of its 4 or 8 dripping outlets, while maintaining sufficient velocity for self-cleaning.

NetBow[™] options of hub dripper



Installation

- Cut a section of 3X5 mm diameter micro-tube at the required length to reach conveniently from the hub dripper to the NetBow[™] inlet. Using SPE (soft polyethylene) micro-tube is recomended for ease of installation (pre-cut SPE micro-tube sections of the required length with the required assembly fittings can be ordered).
- Connect it to the barb connector of the hub dripper. If the hub dripper is fitted with a Press-Fit outlet connector, use a Press-Fit to barb adapter (see available options on page 5).




NetBow[™] options of connection to the hub dripper

PCJ on line


PCJ with barb outlet



 PCJ with Press-Fit outlet and straight Press-Fit to barb adaptor

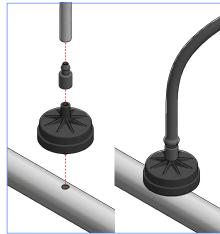


 PCJ with Press-Fit outlet and elbow Press-Fit to barb adaptor

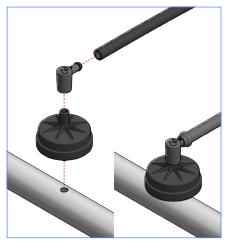


PC on line

• PC with Press-Fit outlet and straight Press-Fit to barb adaptor

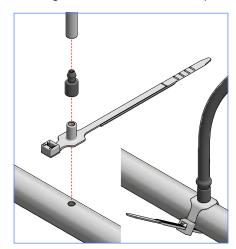


 PC with Press-Fit outlet and elbow Press-Fit to barb adaptor

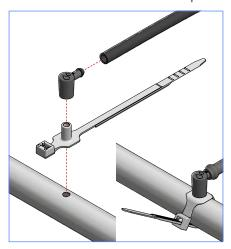



UniRam[™] with Dr. Zip[™]

 UniRam™ with Dr. Zip™ and straight Press-Fit to barb adaptor



 UniRam™ with Dr. Zip™ and elbow Press-Fit to barb adaptor





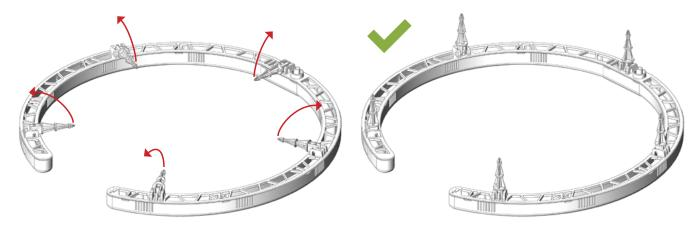
6 different NetBow™ models are offered

- 250mm/10" with insertable spikes;
- 250mm/10" with foldable spikes;
- 120mm/5" with foldable spikes, each with barb or Press-Fit connector (See Product order data on page 8)

NetBow™ models with foldable spikes

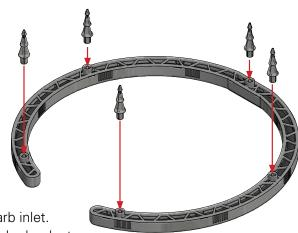
• Extend the 5 foldable spikes on the NetBow™ underside

Size	Outlets	Connector	Spikes
250mm/10"		Barb	Insertable
250m/10"	0	Press-Fit	insertable
250mm/10"	8	Barb	
250mm/10"		Press-Fit	Foldable
120mm/5"	4	Barb	roldable
120mm/5"	4	Press-Fit	



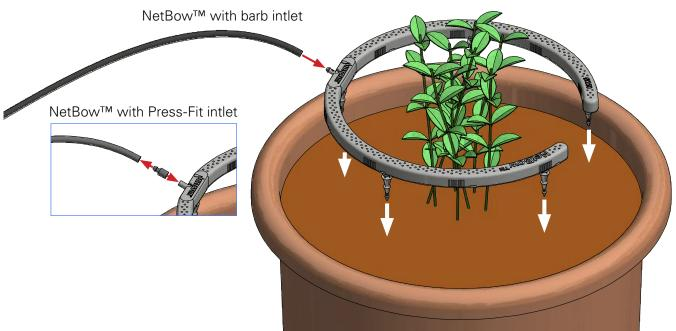
NetBow™ models with insertable spikes

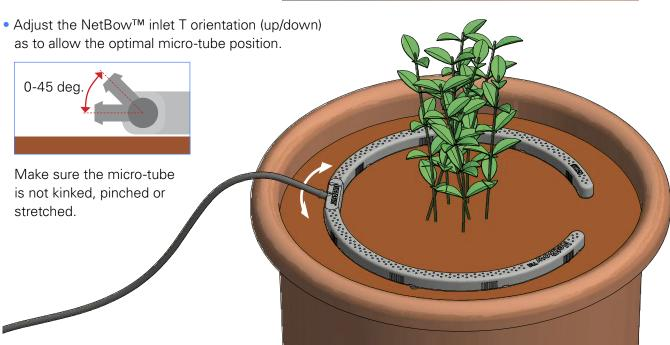
• Insert the 5 spikes into the 5 holes on the NetBow™ underside



Continue installation (all models)

- Connect the free side of the micro-tube to the NetBowTM barb inlet. For NetBow™ with Press-Fit inlet use a straight Press-Fit to barb adaptor
- Place the NetBow™ on the the substrate surface in the pot, surrounding the plant location.
- Insert the NetBow[™] spikes into the substrate so that its underside is in contact with the substrate.





Order Details

Product order data

Product Descritption	Quantity per box (Units)	Box sizes (cm)	Box weight (Kg)	Boxes per pallet	Cat. No.
NetBow™ 250mm/10", 8 outlets, barb, grey	60		5.2		77470-000106
NetBow™ 250m/10", 8 outlets, Press-Fit, grey			5.2		77470-000124
NetBow™ 250mm/10", 8 outlets, barb, grey, foldable	EO	W 56 L 28 H 32	5.0	24	77470-000125
NetBow™ 250mm/10", 8 outlets, Press-Fit, grey, foldable	50				77470-000126
NetBow™ 120mm/5", 4 outlets, barb, grey, foldable	120		5.9		77470-000142
NetBow™ 120mm/5", 4 outlets, Press-Fit, grey, foldable	120				77470-000143

Accessories

The NetBow™ can be connected directly by micro-tube to Netafim™ PCJ on line drippers equiped with a barb outlet, or to PC, PCJ on line drippers and UniRam™ integral driplines with Dr. Zip™, using one of the following Netafim™ adapters (to be ordered separately):

Product		Descritption	Units	Cat. No.
Micro-tube	A	Inlet: Female Press-Fit	1 unit	32000-001950
Adapter barb - straight 3 X 5		Outlet: Barb, 3 X 5 Colored gray	50 units/bag	N/A
			100 units/bag	N/A
Micro-tube	A	Inlet: Female Press-Fit Outlet: Barb, 3 X 5 Colored brown	1 unit	32000-002000
Adapter barb - straight 3 X 5			50 units/bag	32000-002010
			100 units/bag	32000-002020
Micro-tube Elbow adapter barb 3 X 5		Inlet: Female Press-Fit Outlet: Barb, 3 X 5 Colored black	1 unit	N/A
			50 units/bag	32000-002520
			100 units/bag	32000-002525
Micro-tube		Inlet: Female Press-Fit	1 unit	N/A
Elbow adapter barb 3 X 5		Outlet: Barb, 3 X 5 Colored gray	50 units/bag	32000-002526
			100 units/bag	N/A
Soft PE micro-tube 3 X 5		Soft PE micro-tube bi-layer, gray outside, black inside	100 m length	40005-000202
			200 m length	40005-000201
		gray outside, black inside	500 m length	40005-000200

Related assemblies

Product name	Descritption	Functionality	Units*	Cat. No.
SR W/OD MEL-FPF SSG-0.60M	Press-Fit Elbow Adapter Gray + 60cm SSG Microtube	To connect Press-Fit hub dripper to NetBow™ barb		40200-043275
SR W/O ADAPTOR 5MM SSG-0.60M	Straight Adapter Black + 60cm SSG Microtube	To connect Press-Fit hub dripper to NetBow™ barb	_	40200-043276
SR PCJH-4LH-BRB W/OM SSG-0.60M	PCJ HCNL 4 L/H + 60cm SSG Microtube	PCJ + micro tube to connect PE pipe to NetBow™ barb		40200-046499
SR W/OD BRW- ADPT 5MM SG- 0.80M ELB ADPT	Elbow adapter Gray + 80 cm SG Microtube + Straight adapter brown	To connect Press-Fit hub dripper to NetBow™ Press-Fit	I	40200-000012
SR W/OD BRW- ADPT 5MM SG- 0.80M BRW-ADPT	80 cm SG Microtube + Straight adapter brown	To connect barb hub dripper to NetBow™ Press-Fit		40200-000011

^{*}The catalog number is in units but orders will be in boxes of 500 units

For more information about Netafim's drippers see the drippers catalog at http://www.netafim.com/irrigation-products-technical-materials.

Author: Abed Masarwa, Product Management Dept., July 2021

GROW MORE WITH LESS
WWW.NETAFIM.COM